

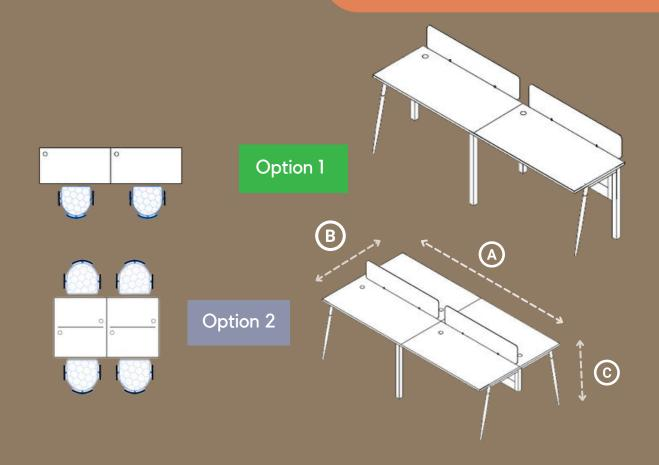




#### SYMPHONY

#### **GLASSY**





Introducing the Symphony workstation, a vintage-inspired design available in dual color options for an elegant office look.

A = LENGTH

B = DEPTH

C = HEIGHT

PRICINGS

**OPTION 1** 

Linear

3/3.5/4 Feet

2 Feet

3.5 Feet

7,700/8,500/9,500/

OPTION 2

Sharing

3/3.5/4 Feet

2 Feet

3.5 Feet

5,300/6,150/6,750/

Note: The above mentioned image contains mobile pedestal which has to be procured separately. Measurements and prices are for single seating area

#### SYMPHONY NEWAL **SMART** Option 1 Option 2 C = HEIGHT A = LENGTH B = DEPTH**PRICINGS** Introducing Symphony Smart,

Introducing Symphony Smart, a workstation that gives a class apart look to your office and easiness with pin-up boards.

OPTION 1

Linear

3/3.5/4 Feet

2 Feet

3.5 Feet

7,300/7,900/9,050/

OPTION 2

Sharing

3/3.5/4 Feet

2 Feet

3.5 Feet

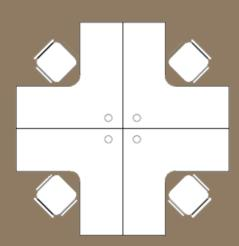
5,200/5,700/6,550 / \*

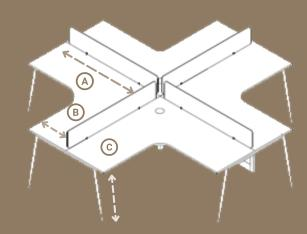




### SYMPHONY CLUSTER

**GLASSY** 





Introducing Symphony cluster for the people who love to bond up and work together as teams with glass partitions.

A = LENGTH

B = DEPTH

C = HEIGHT

PRICE

OPTION 1

Cluster Type

5 / 5 Feet

2 Feet

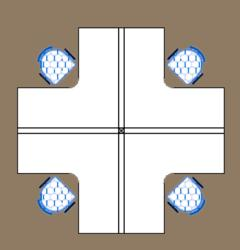
3.5 Feet

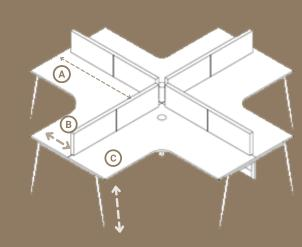
12,450 / \*



### SYMPHONY CLUSTER

**SMART** 





Introducing Symphony cluster for the people who love to bond up and work together as teams with pin-up boards.

A = LENGTH

B = DEPTH

C = HEIGHT

PRICE

OPTION 1

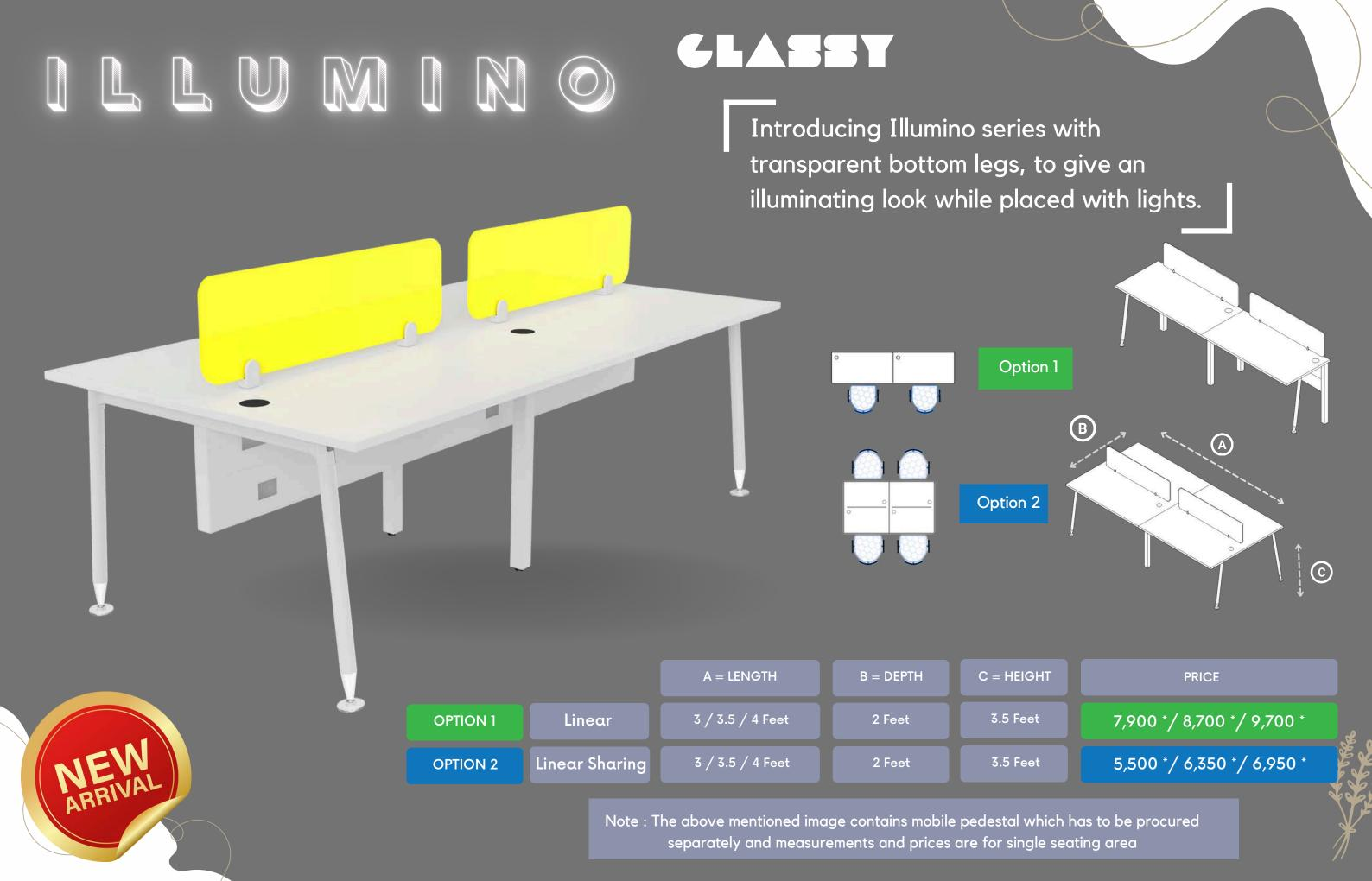
Cluster Type

5 / 5 Feet

2 Feet

3.5 Feet


12,000 / \*



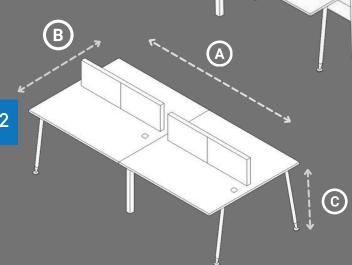
# 

Introducing Illumino series with transparent bottom legs, to give an illuminating look while placed with lights









**OPTION 1** 

**OPTION 2** 

Linear

Linear Sharing

A = LENGTH

3 / 3.5 / 4 Feet

3 / 3.5 / 4 Feet

B = DEPTH

2 Feet

2 Feet

C = HEIGHT

3.5 Feet

3.5 Feet

7,900 \*/ 8,700 \*/ 9,700 \*

5,500 \*/ 6,350 \*/ 6,950 \*

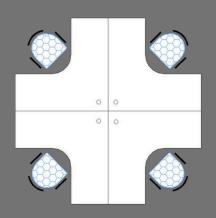
**PRICE** 

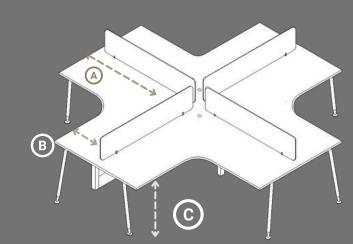
Note: The above mentioned image contains mobile pedestal which has to be procured separately and measurements and prices are for single seating area

### ILUSTER CLASSY



Introducing Illumino series with transparent bottom legs, to give an illuminating look while placed with lights





OPTION 1

A = LENGTH

B = DEPTH

C = HEIGHT

PRICE

5 / 5 Feet

2 Feet

2.5 / 3.5 Feet


12,950 \*/-


Note: The above mentioned image contains mobile pedestal which has to be procured separately and measurements and prices are for single seating area

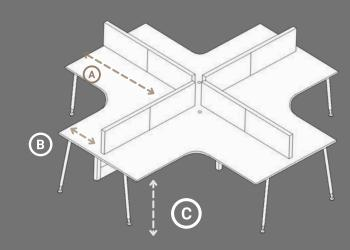


#### ILUSTER -SMART

Introducing Illumino series with transparent bottom legs, to give an illuminating look while placed with lights









A = LENGTH

5 / 5 Feet

**OPTION 1** 

B = DEPTH

2 Feet

C = HEIGHT

2.5 / 3.5 Feet

12,500 \*/-

PRICE

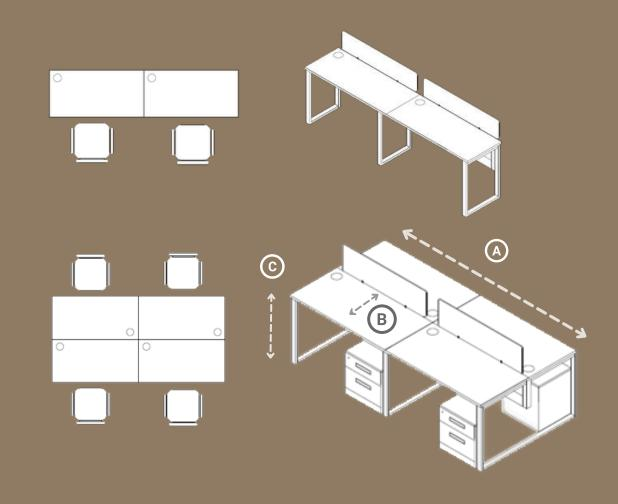
Note: The above mentioned image contains mobile pedestal which has to be procured separately and measurements and prices are for single seating area



### RUBY

#### **GLASSY**





We bring you a sleek workstation series, with elegant and smart looking storages. Ruby Series gives you a neat look to your space yet have your work requirements covered.

A = LENGTH

B = DEPTH

C = HEIGHT

**PRICINGS** 

OPTION 1

Linear

3/3.5/4 Feet

2 Feet

3.5 Feet

7,700/8,450/9,250/\*

OPTION 2

Sharing

3/3.5/4 Feet

2 Feet

3.5 Feet

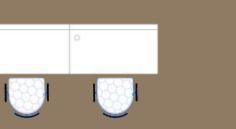
5,450/6,150/6,700 / \*

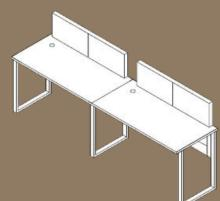
Note: The above mentioned image contains mobile pedestal which has to be procured separately. Measurements and prices are for single seating area




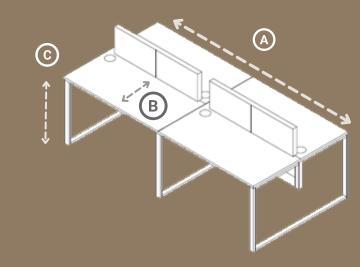
## RUBY SMART











How about a sleek workstation with pin-up boards in them?, to have your quick writings handy, Ruby Smart does exactly that to cover your requirements.

A = LENGTH

B = DEPTH

C = HEIGHT

PRICINGS

OPTION 1

Linear

3/3.5/4 Feet

2 Feet

3.5 Feet

6,950/7,950/8,750/\*

OPTION 2

Sharing

3/3.5/4 Feet

2 Feet

3.5 Feet

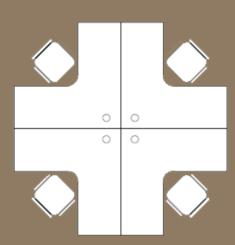
5,250/5,950/6,500/\*

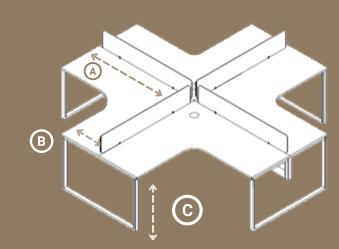




### RUBY CLUSTER

**GLASSY** 





Another concept in workspace design where your team can comfortably be seated and yet be interacting with each other in an open work space.

A = LENGTH

B = DEPTH

C = HEIGHT

PRICE

OPTION 1

Cluster Type

5 / 5 Feet

2 Feet

3.5 Feet

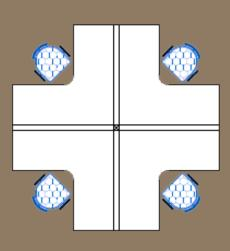
11,950 /

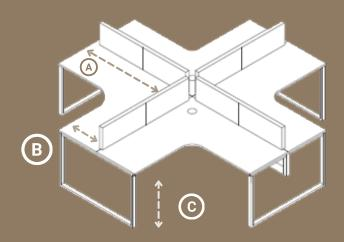




### RUBY CLUSTER

**SMART** 





Another concept in workspace design where your team can comfortably be seated and yet be interacting with each other in an open work space with pin-up boards.

A = LENGTH

B = DEPTH

C = HEIGHT

PRICE

OPTION 1

Cluster Type

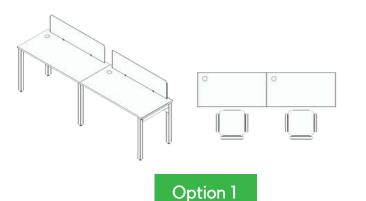
5 / 5 Feet

2 Feet

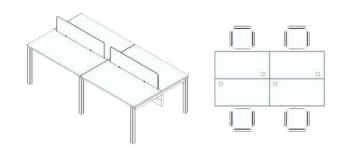
3.5 Feet

11,500 / \*

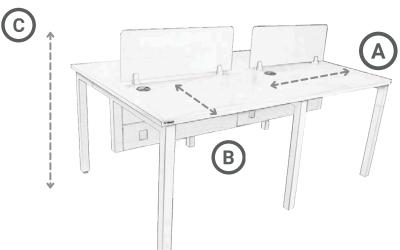








Option 2



A = LENGTH

B = DEPTH

C = HEIGHT

PRICINGS

OPT 1

Linear

3/3.5/4 Feet

2 Feet

3.5 Feet

7,500 / 8,300 / 9,300

OPT 2

5

Sharing

3/3.5/4 Feet

2 Feet

3.5 Feet

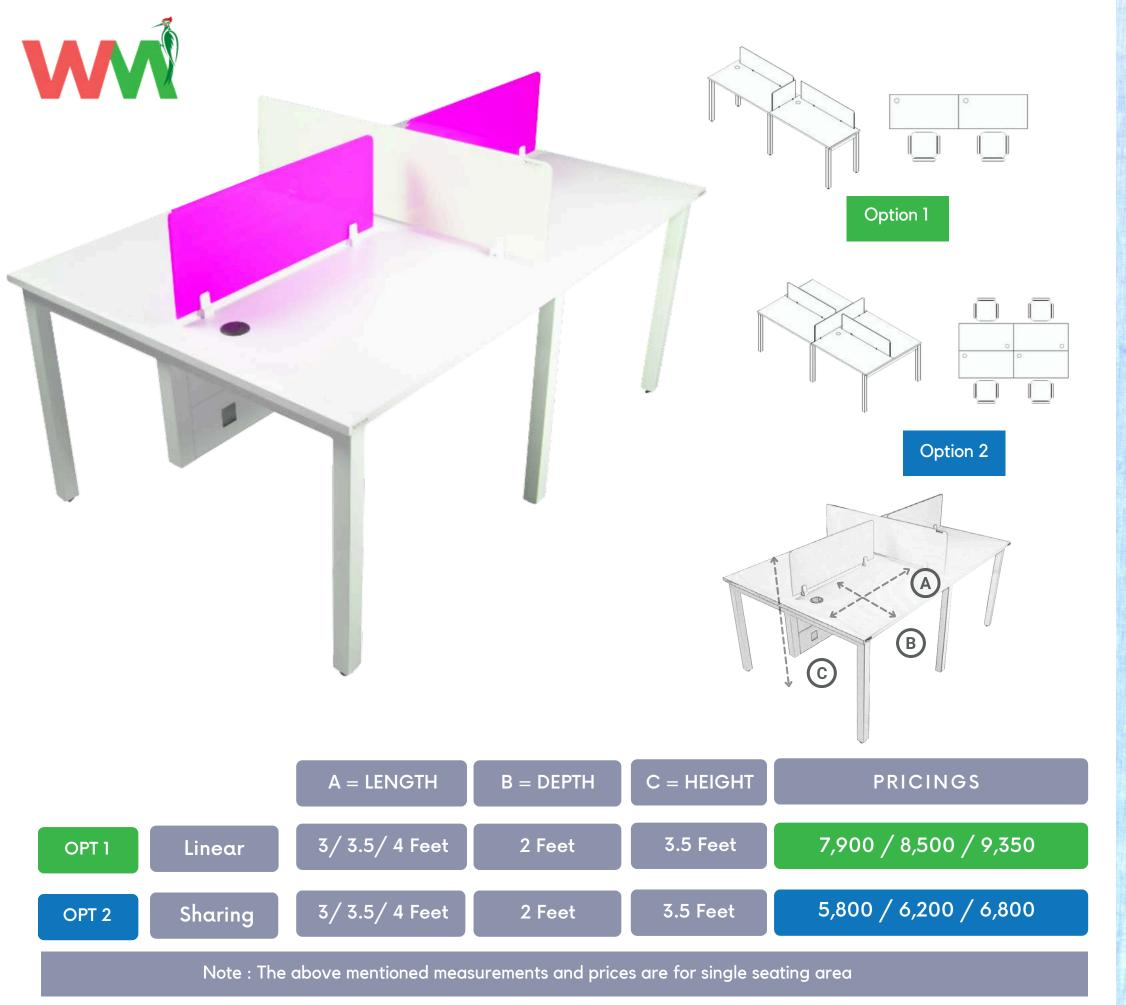
5,100 / 5,950 / 6,550

Note : The above mentioned measurements and prices are for single seating area

### Bloomy Reco

#### **BLOOMY RECO SERIES**

- a) Table top made up of 25 mm thick pre-laminated particle board with PVC edge binding and under structure made of 50 mm Square tubes.
- b) Raceway made of MS CRCA Sheet and powder coated for electrical and network wiring.
- c) Front Screen is made up of 8 mm thick and 275 mm height Sandwiched glass of approved colors above table top.

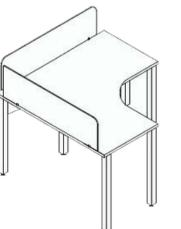


### Bloomy Reco

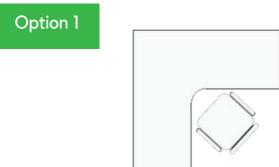
#### **BLOOMY RECO DUO SERIES**

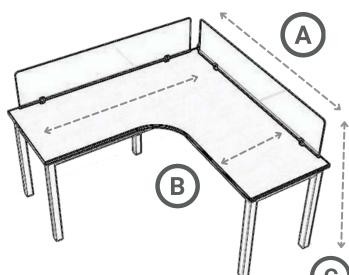
- a) Table top made up of 25 mm thick pre-laminated particle board with PVC edge binding and under structure made of 50 mm Square tubes.
- b) Raceway made of MS CRCA Sheet and powder coated for electrical and network wiring.
- c) Front & Divider Screen is made up of 8 mm thick and 275 mm height Sandwiched glass of approved colors above table top.











A = LENGTH

B = DEPTH

C = HEIGHT

PRICE

OPTION 1

L - Type

5 / 5 Feet

2 Feet

3.5 Feet

16,750 / \*

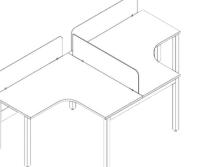
Note: The above mentioned measurements and prices are for single seating area

### Bloomy Reco

#### BLOOMY RECO GLASSY - L TYPE

- a) Table top made up of 25 mm thick pre-laminated particle board with PVC edge binding and under structure made of 50 mm Square tubes.
- b) Raceway made of MS CRCA Sheet and powder coated for electrical and network wiring.
- c) Front Screen is made up of 8 mm thick and 275 mm height Sandwiched glass of approved colors above table top.







A = LENGTH

B = DEPTH

C = HEIGHT

PRICE

OPTION 1

T - Type

5 / 5 Feet

2 Feet

3.5 Feet

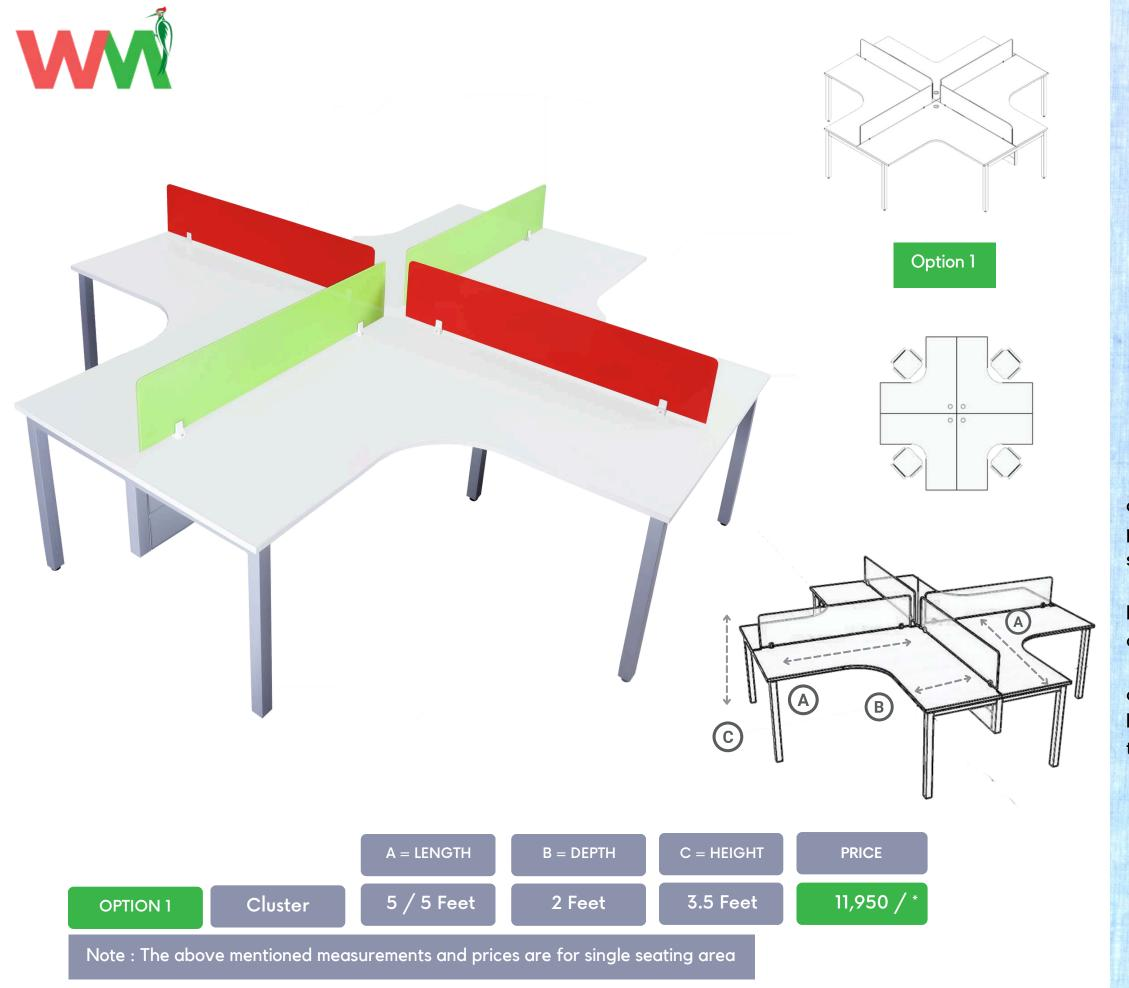
14,900 / \*

Note: The above mentioned measurements and prices are for single seating area

### Bloomy Reco

#### BLOOMY RECO GLASSY - T TYPE

- a) Table top made up of 25 mm thick pre-laminated particle board with PVC edge binding and under structure made of 50 mm Square tubes.
- b) Raceway made of MS CRCA Sheet and powder coated for electrical and network wiring.
- c) Front Screen is made up of 8 mm thick and 275 mm height Sandwiched glass of approved colors above table top.




### Bloomy Reco

#### BLOOMY RECO GLASSY - CLUSTER

- a) Table top made up of 25 mm thick pre-laminated particle board with PVC edge binding and under structure made of 50 mm Square tubes.
- b) Raceway made of MS CRCA Sheet and powder coated for electrical and network wiring.
- c) Front Screen is made up of 8 mm thick and 275 mm height Sandwiched glass of approved colors above table top.





A = LENGTH

B = DEPTH

C = HEIGHT

PRICE

OPTION 1

Linear Sharing

4 / 4 Feet

2 Feet

3.5 Feet

14,300 / '

Note : The above mentioned measurements and prices are for single seating area

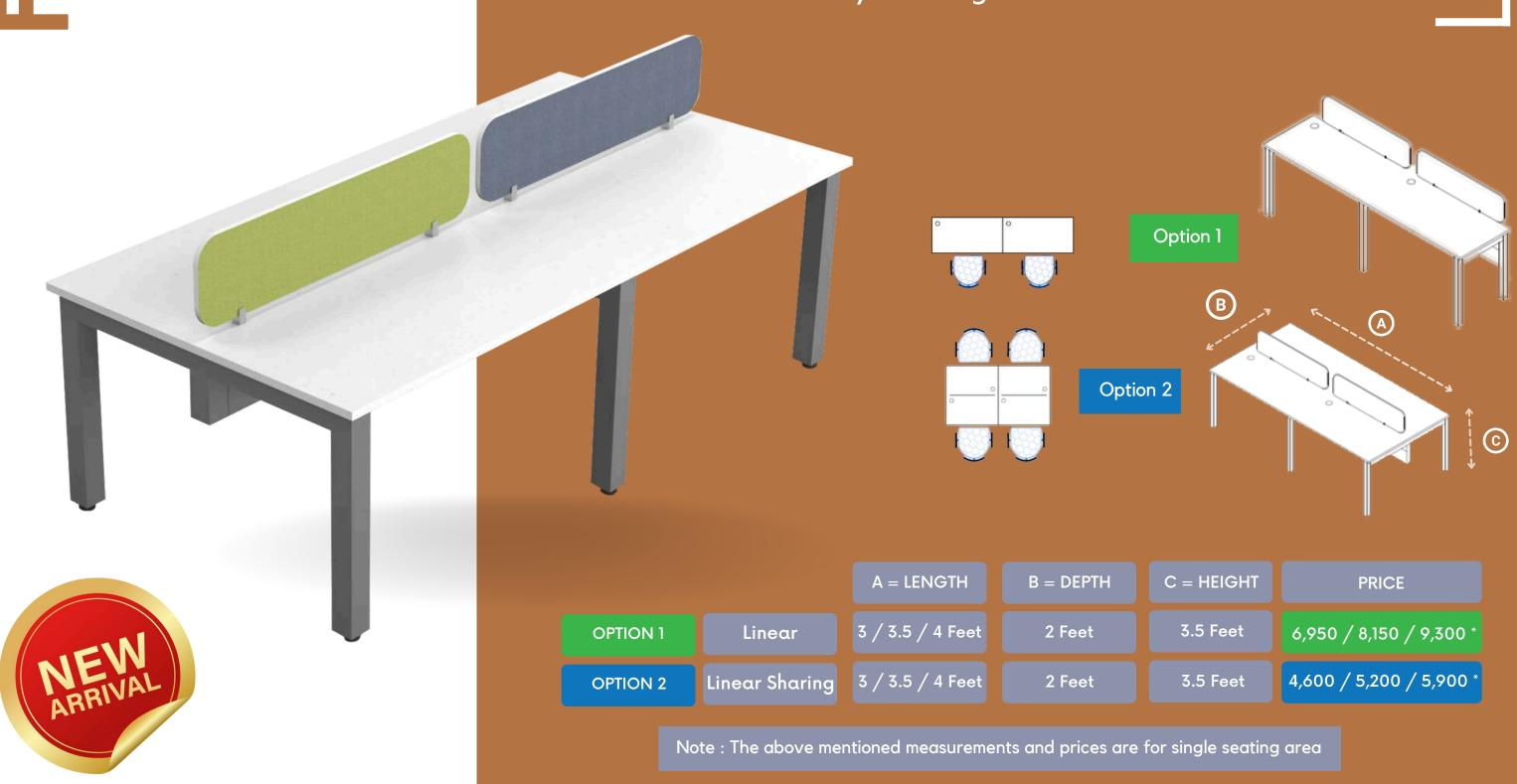
### Bloomy Reco

#### **BLOOMY RECO OBTUSE**

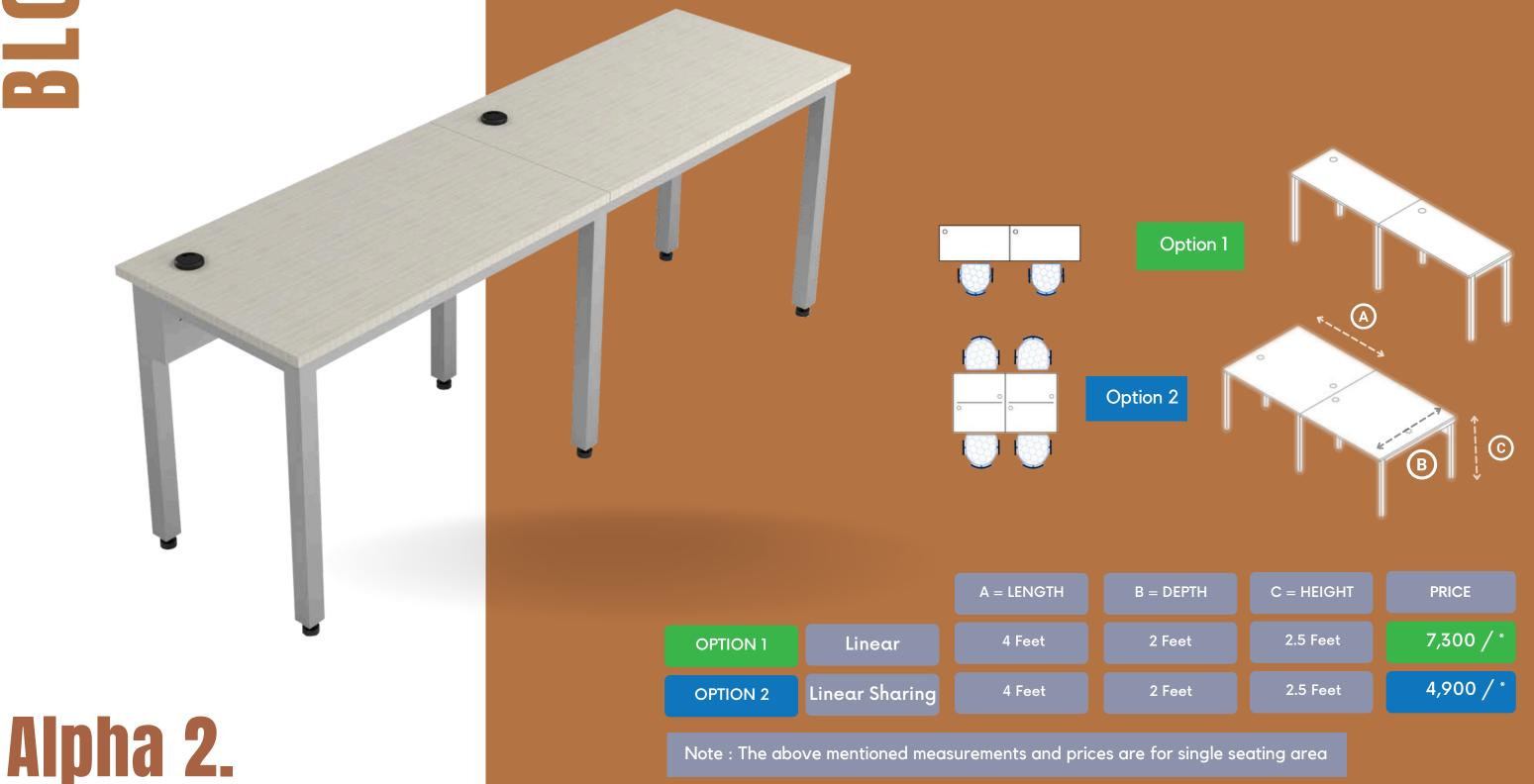
- a) Table top made up of 25 mm thick pre-laminated particle board with PVC edge binding and under structure made of 50 mm Square tubes.
- b) Raceway made of MS CRCA Sheet and powder coated for electrical and network wiring.
- c) Front Screen is made up of 8 mm thick and 275 mm height Sandwiched glass of approved colors above table top.



One of our most simplest and economic design, Introducing Fabro - wood divider workstation, to give your office the elegance of colourful divider, yet stay within your budget.

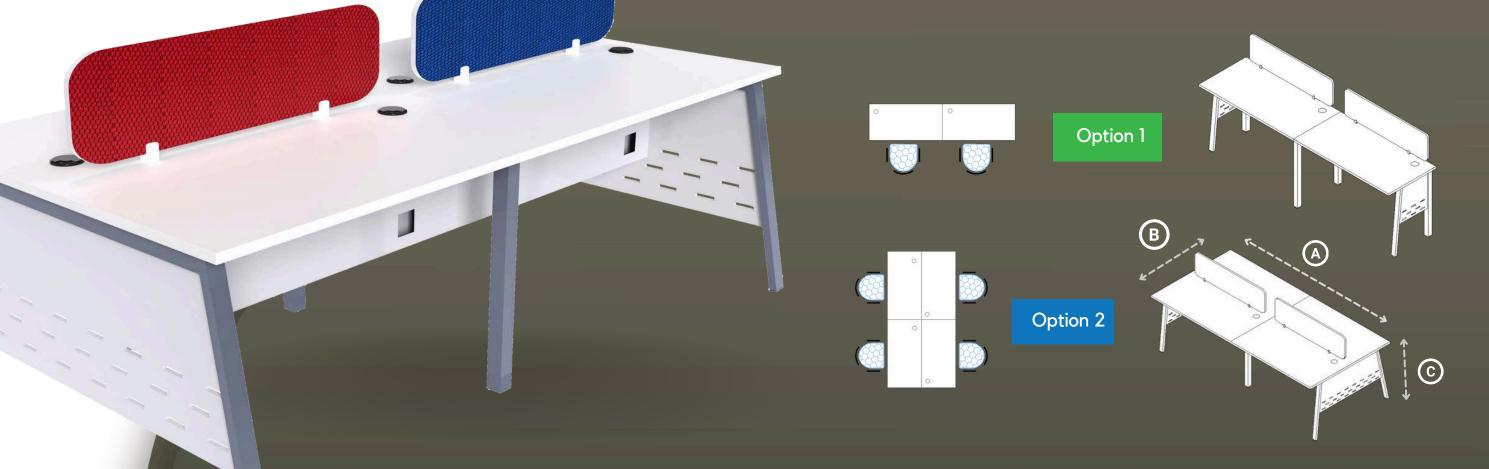


Another concept in workspace design where your team can comfortably be seated and yet be interacting with each other in an open work space.



# CANOPY

One of our style statement designs, Introducing Canopy workstation, to give your office the look of rich metal finished workstation with perforated sides to add to the luxury outlook.





A = LENGTH

Linear

Linear Sharing

**OPTION 1** 

**OPTION 2** 

3 / 3.5 / 4 Feet

3 / 3.5 / 4 Feet

B = DEPTH

2 Feet

2 Feet

C = HEIGHT

3.5 Feet

PRICE

3.5 Feet


8,450 \*/ 9,650 \*/ 10,800 \*

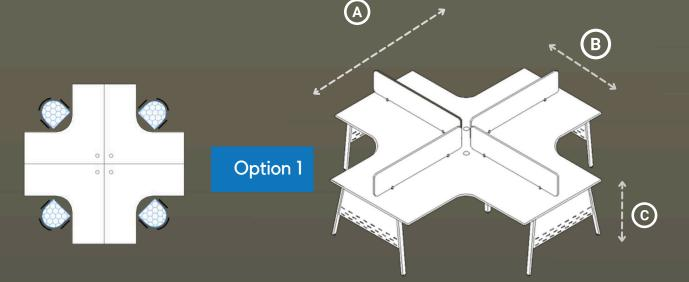
6,100 \*/ 6,700 \*/ 7,400 \*

Note: The above mentioned image contains mobile pedestal which has to be procured separately and measurements and prices are for single seating area

# CANOPY SLUSTER

One of our style statement designs, Introducing Canopy workstation, to give your office the look of rich metal finished workstation with perforated sides to add to the luxury outlook.





C = HEIGHT



OPTION 1

A = LENGTH

5 / 5 Feet

B = DEPTH

2 Feet

= DEPIH

2.5 / 3.5 Feet

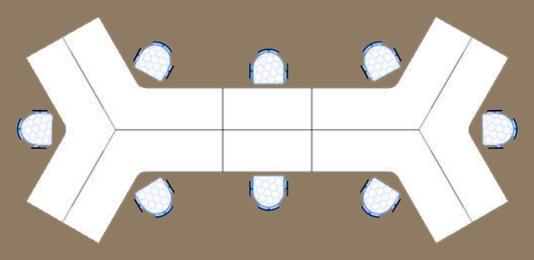
PRICE

13,750 \*/-

Note: The above mentioned image contains mobile pedestal which has to be procured separately and measurements and prices are for single seating area



SYMPHONY OBTUSE



Need a workstation to seat with your entire team? we got you covered, Introducing Symphony Obtuse series, to give you a rich look yet stay connected between one another at your office.

A = LENGTH

B = DEPTH

C = HEIGHT

PRICE

OPTION 1

**Cluster Type** 

20 Feet

4 Feet

3.5 Feet

99,500 /

Note: The above mentioned image contains mobile pedestal which has to be procured separately. Measurements and prices are for Eight seater area





C = HEIGHT A = LENGTH **PRICINGS** B = DEPTH7,750 / 8,600 / 9,450 3/3.5/4 Feet 4 Feet 2 Feet Linear OPT 1 5,650 / 6,300 / 6,800 3/3.5/4 Feet 4 Feet 2 Feet OPT 2 Sharing

Note: The above mentioned measurements and prices are for single seating area

### Heritage Reco


#### HERITAGE RECO SERIES

- a) Frame is made up of 50 / 75 mm MS sections with necessary slotting for wiring throughout the height and the width of the partition. It also consists of two race ways one at the floor level and another below the table top, for fixing electrical and networking face plates.
- b) Tiles are made up of 9 mm MDF boards (fabric/laminated finish) and are fixed to the framework which also includes a writing board /pin up board for each workstation.
- c) Elegant Powder Coated Aluminium Top Trim.
- d) Worktop made up of 25 mm pre-laminated particle board with PVC edge binding with vertical supports.



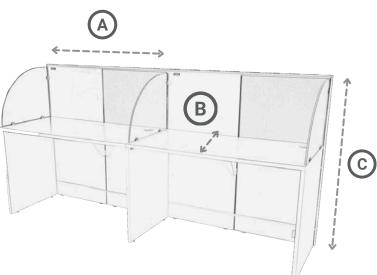








Option 1



A = LENGTH

B = DEPTH

C = HEIGHT

PRICINGS

OPT 1

Linear

3/3.5/4 Feet

2 Feet

4 Feet

8,350 / 9,200 / 9,900

OPT 2

Sharing

3/3.5/4 Feet

2 Feet

4 Feet

6,350 / 6,850 / 7,400

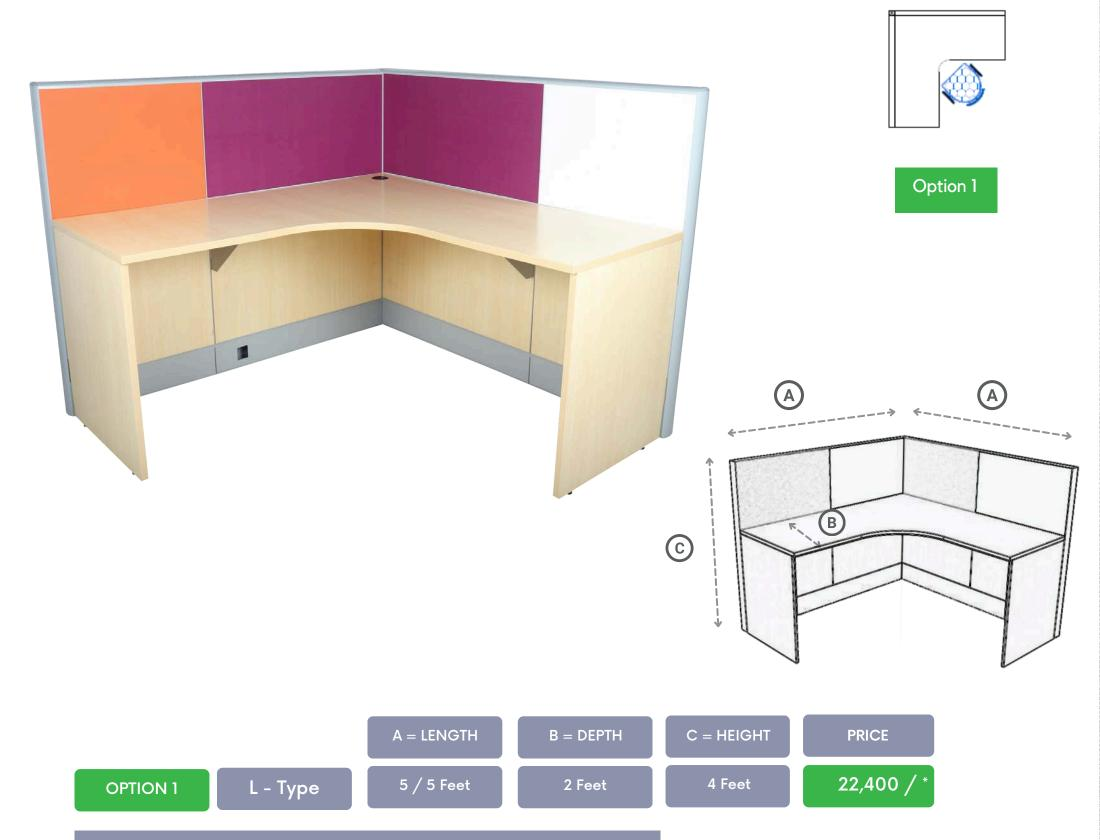
Note: The above mentioned measurements and prices are for single seating area

#### Heritage Reco

#### HERITAGE RECO GLASSY

- a) Frame is made up of 50 / 75 mm MS sections with necessary slotting for wiring throughout the height and the width of the partition. It also consists of two race ways one at the floor level and another below the table top, for fixing electrical and networking face plates.
- b) Tiles are made up of 9 mm MDF boards (fabric/laminated finish) and are fixed to the framework which also includes a writing board /pin up board for each workstation.
- c) Elegant Powder Coated Aluminium Top Trim.
- d) Worktop made up of 25 mm pre-laminated particle board with PVC edge binding with vertical supports.





### Heritage Reco

#### HERITAGE RECO - PENTO (L - TYPE)

- a) Frame is made up of 50 / 75 mm MS sections with necessary slotting for wiring throughout the height and the width of the partition. It also consists of two race ways one at the floor level and another below the table top, for fixing electrical and networking face plates.
- b) Tiles are made up of 9 mm MDF boards (fabric/laminated finish) and are fixed to the framework which also includes a writing board /pin up board for each workstation.
- c) Elegant Powder Coated Aluminium Top Trim.
- d) Worktop made up of 25 mm pre-laminated particle board with PVC edge binding with vertical supports.

#### Option 1 A = LENGTH B = DEPTHC = HEIGHT PRICE 19,100 / \* T - Type 5 / 5 Feet 2 Feet 4 Feet OPTION 1

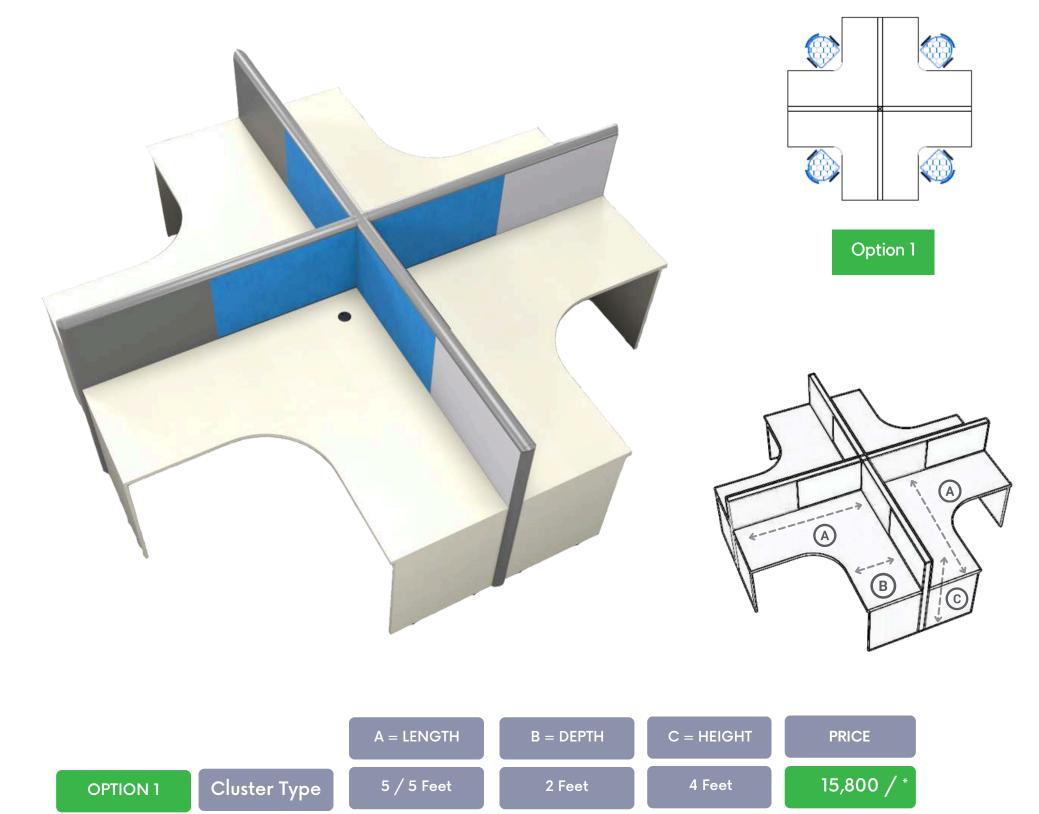
Note : The above mentioned measurements and prices are for single seating area

### Heritage Reco

#### HERITAGE RECO - PENTO (T - TYPE)

- a) Frame is made up of 50 / 75 mm MS sections with necessary slotting for wiring throughout the height and the width of the partition. It also consists of two race ways one at the floor level and another below the table top, for fixing electrical and networking face plates.
- b) Tiles are made up of 9 mm MDF boards (fabric/laminated finish) and are fixed to the framework which also includes a writing board /pin up board for each workstation.
- c) Elegant Powder Coated Aluminium Top Trim.
- d) Worktop made up of 25 mm pre-laminated particle board with PVC edge binding with vertical supports.





### Heritage Reco

#### HERITAGE RECO - PENTO (CLUSTER - TYPE)

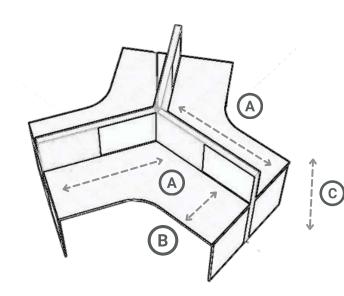
- a) Frame is made up of 50 / 75 mm MS sections with necessary slotting for wiring throughout the height and the width of the partition. It also consists of two race ways one at the floor level and another below the table top, for fixing electrical and networking face plates.
- b) Tiles are made up of 9 mm MDF boards (fabric/laminated finish) and are fixed to the framework which also includes a writing board /pin up board for each workstation.
- c) Elegant Powder Coated Aluminium Top Trim.
- d) Worktop made up of 25 mm pre-laminated particle board with PVC edge binding with vertical supports.







Option 1



A = LENGTH

B = DEPTH

C = HEIGHT

PRICE

OPTION 1

Linear Sharing

4 / 4 Feet

2 Feet

4 Feet

15,200 / \*

Note: The above mentioned measurements and prices are for single seating area

### Heritage Reco

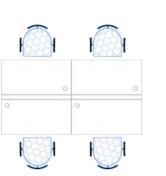
#### HERITAGE RECO OBTUSE

- a) Frame is made up of 50 / 75 mm MS sections with necessary slotting for wiring throughout the height and the width of the partition. It also consists of two race ways one at the floor level and another below the table top, for fixing electrical and networking face plates.
- b) Tiles are made up of 9 mm MDF boards (fabric/laminated finish) and are fixed to the framework which also includes a writing board /pin up board for each workstation.
- c) Elegant Powder Coated Aluminium Top Trim.
- d) Worktop made up of 25 mm pre-laminated particle board with PVC edge binding with vertical supports.



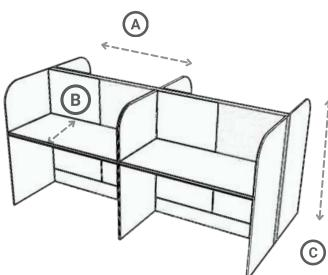








Option 1



A = LENGTH

B = DEPTH

C = HEIGHT

PRICINGS

OPT 1

Linear

3/3.5/4 Feet

2 Feet

4 Feet

8,750 / 9,600 / 10,400

OPT 2

Н

Sharing

3/3.5/4 Feet

2 Feet

4 Feet

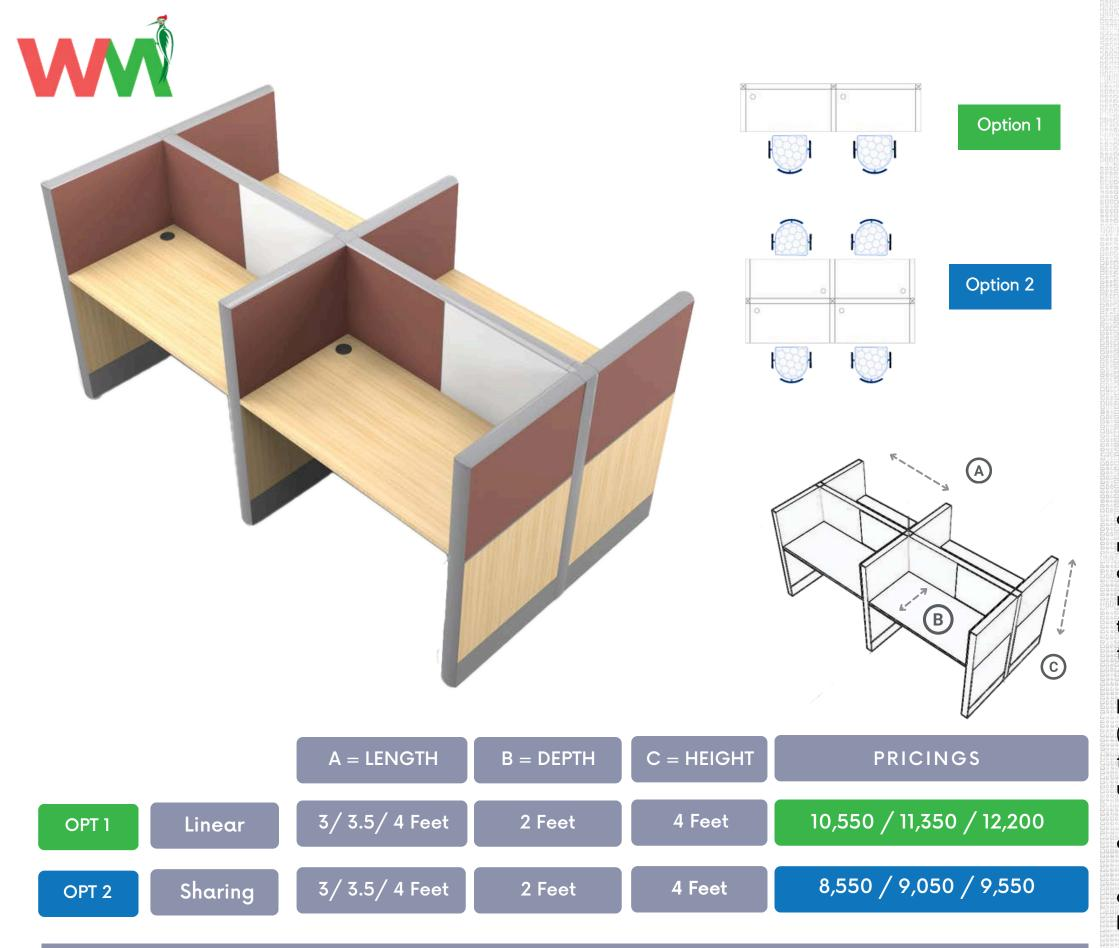
6,750 / 7,200 / 7,750

Note: The above mentioned measurements and prices are for single seating area

### Heritage Reco

#### HERITAGE RECO WOODY

- a) Frame is made up of 50 / 75 mm MS sections with necessary slotting for wiring throughout the height and the width of the partition. It also consists of two race ways one at the floor level and another below the table top, for fixing electrical and networking face plates.
- b) Tiles are made up of 9 mm MDF boards (fabric/laminated finish) and are fixed to the framework which also includes a writing board /pin up board for each workstation.
- c) Elegant Powder Coated Aluminium Top Trim.
- d) Worktop made up of 25 mm, divider of 18 mm pre-laminated particle board with PVC edge binding with vertical supports.



### Heritage Reco

#### HERITAGE RECO SHINY

- a) Frame is made up of 50 / 75 mm MS sections with necessary slotting for wiring throughout the height and the width of the partition. It also consists of two race ways one at the floor level and another below the table top, for fixing electrical and networking face plates.
- b) Tiles are made up of 9 mm MDF boards (fabric/laminated finish) and are fixed to the framework which also includes a writing board /pin up board for each workstation.
- c) Elegant Powder Coated Aluminium Top Trim.
- d) Worktop made up of 25 mm pre-laminated particle board with PVC edge binding with vertical supports.

```
+ + + +
+ + + +
+ + + +
```

+ + + + + + + + +

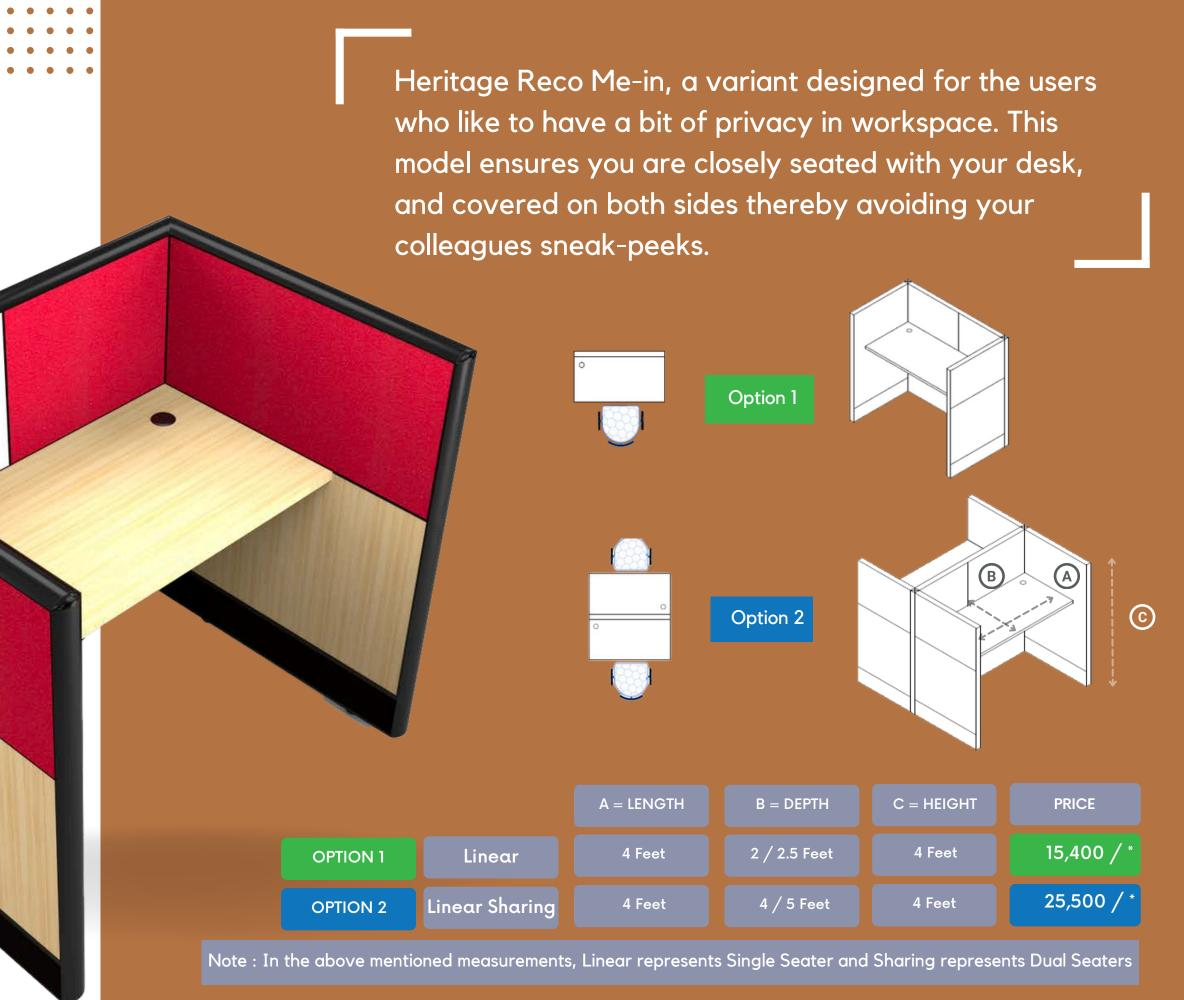
ustom

WORKSERTES



Heritage Reco Hoodie, a variant inspired by the users who love to have storage space within their workspace. This model ensures your storage requirements are met, yet being stylish in appearance. Option 1 **(C)** Option 2 A = LENGTH B = DEPTHC = HEIGHT PRICE 5 Feet 13,150 / 2 Feet 3 Feet OPTION 1 Linear 20,800 / Linear Sharing 4 Feet 5 Feet OPTION 2 3 Feet Hoodie Note: In the above mentioned measurements, Linear represents Single Seater and Sharing represents Dual Seaters

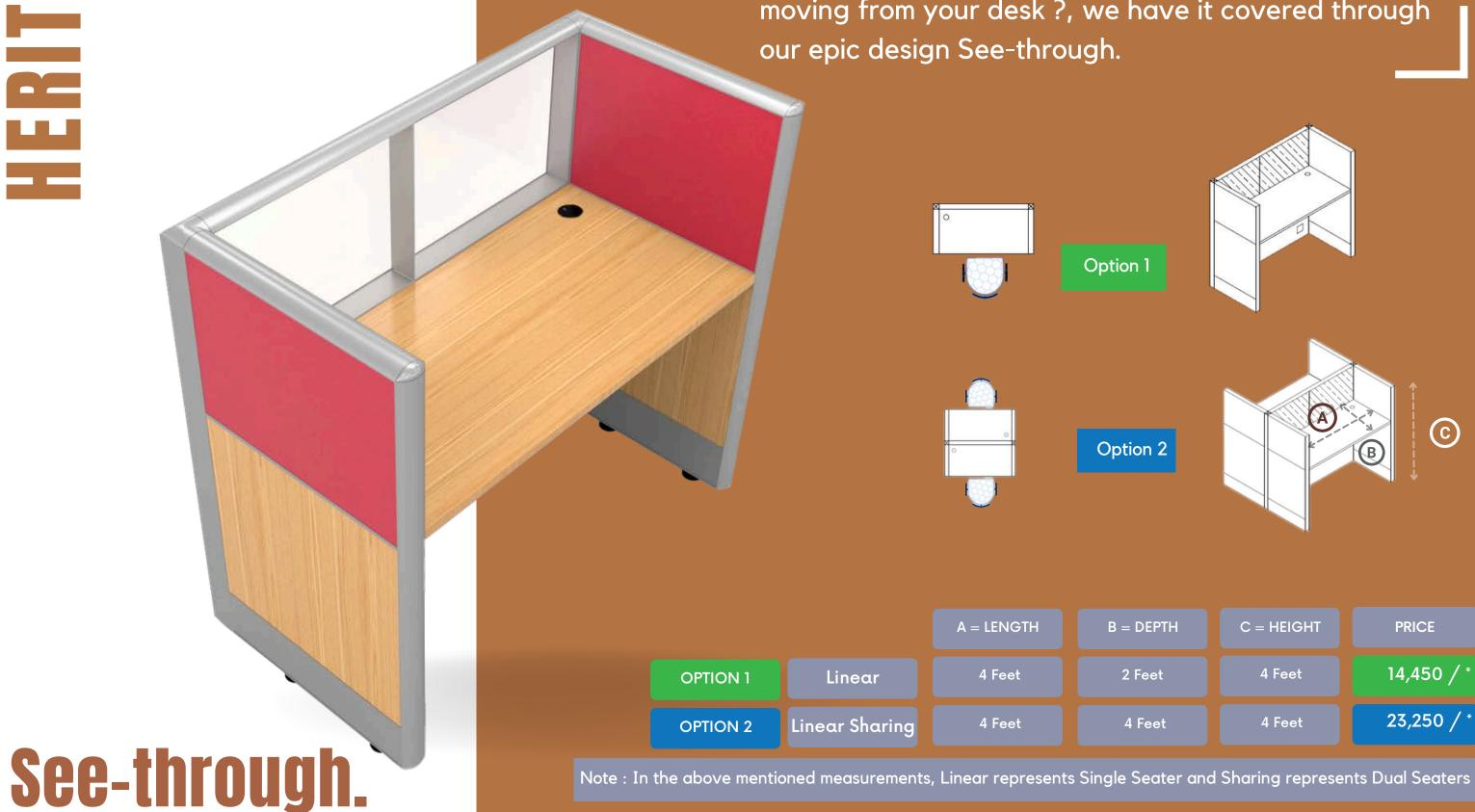
Me-in.

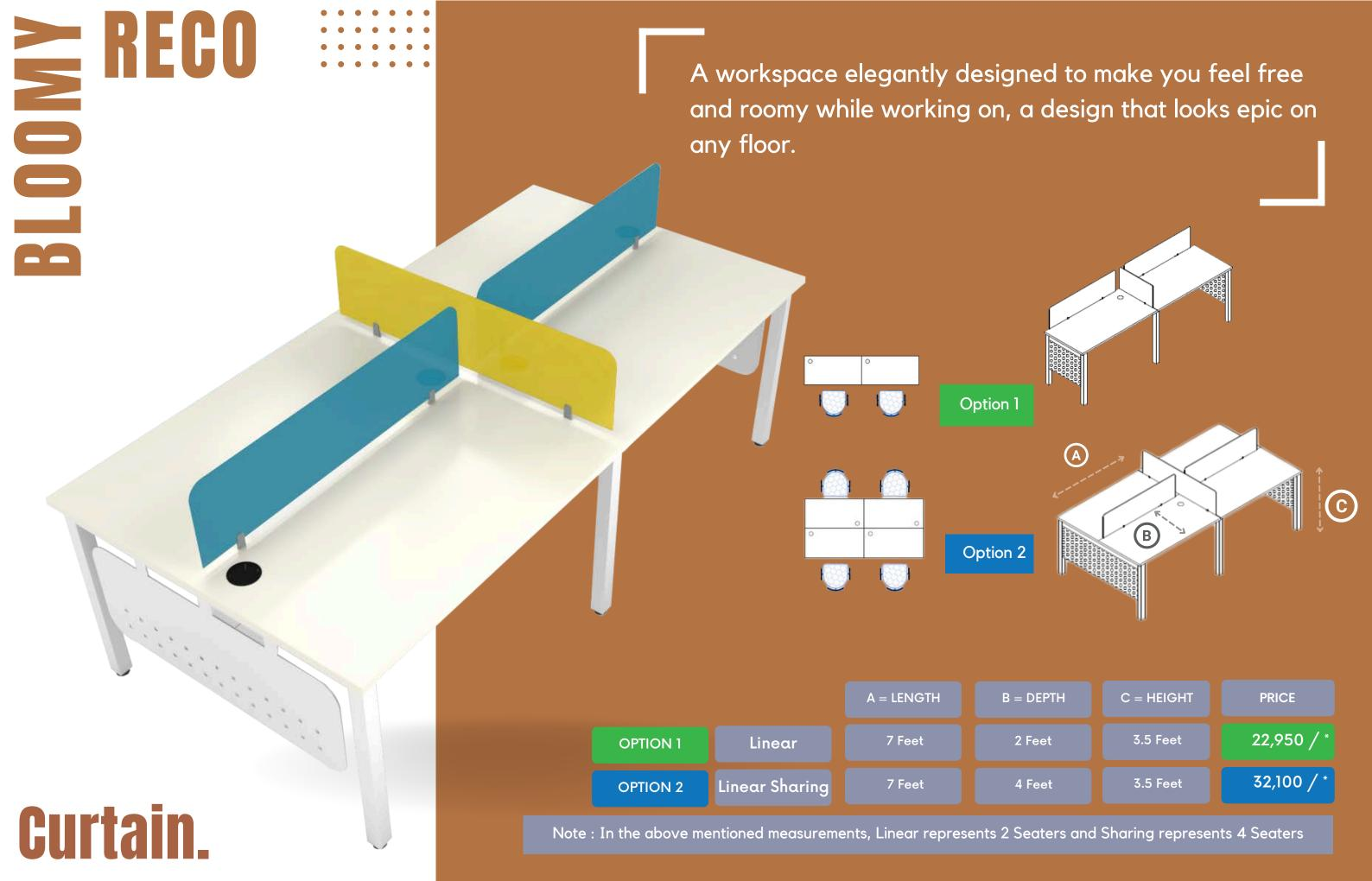


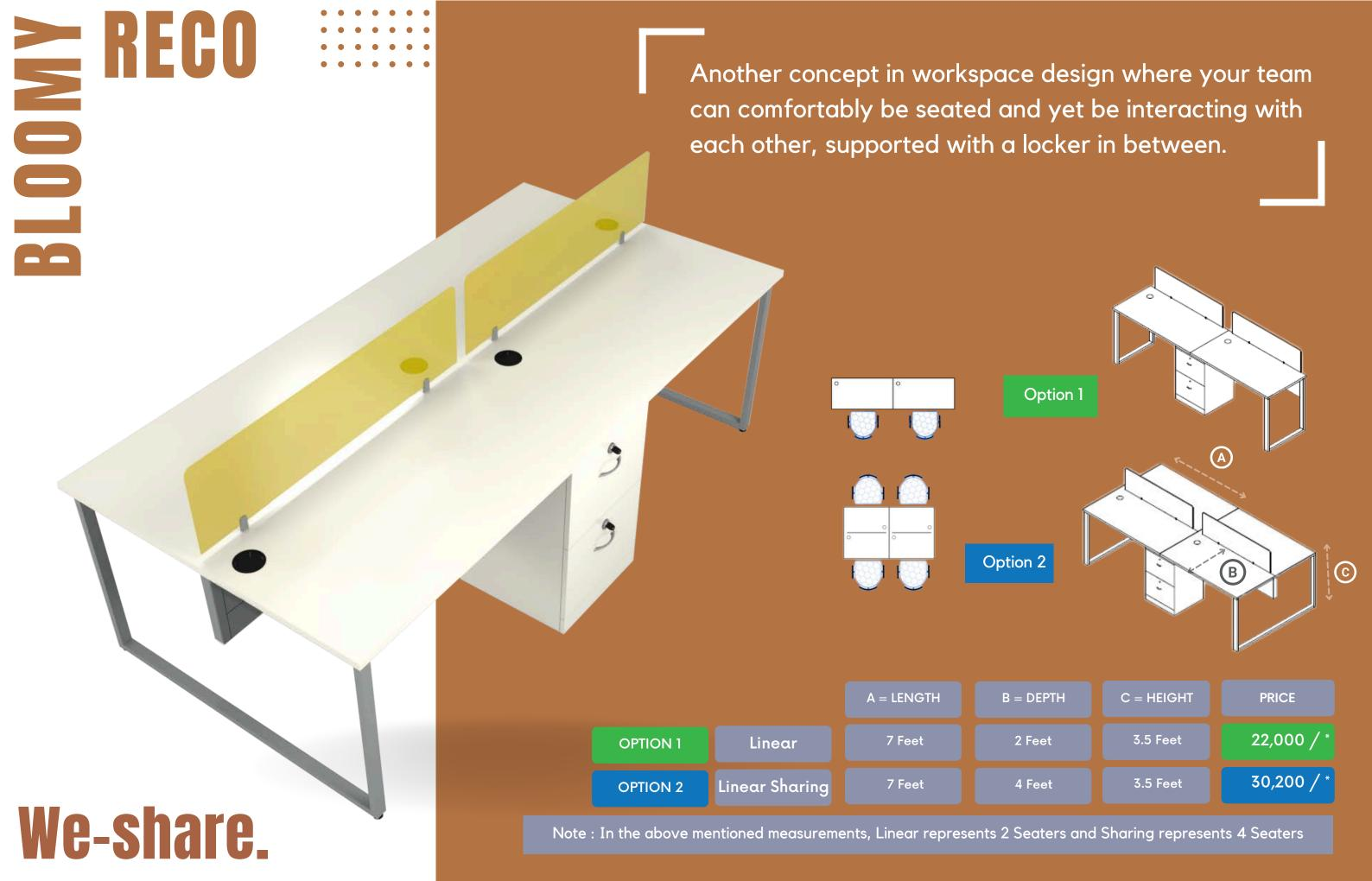
Love to share your work space, want to have a group working on a project by discussing and being updated simultaneously?, then We-share is your choice. (C) Option 1 (B) Option 2 A = LENGTH B = DEPTHC = HEIGHT PRICE 4 Feet 22,650 / 7 Feet 2 Feet OPTION 1 Linear 36,050 / Linear Sharing 4 Feet OPTION 2 7 Feet 4 Feet We-share.

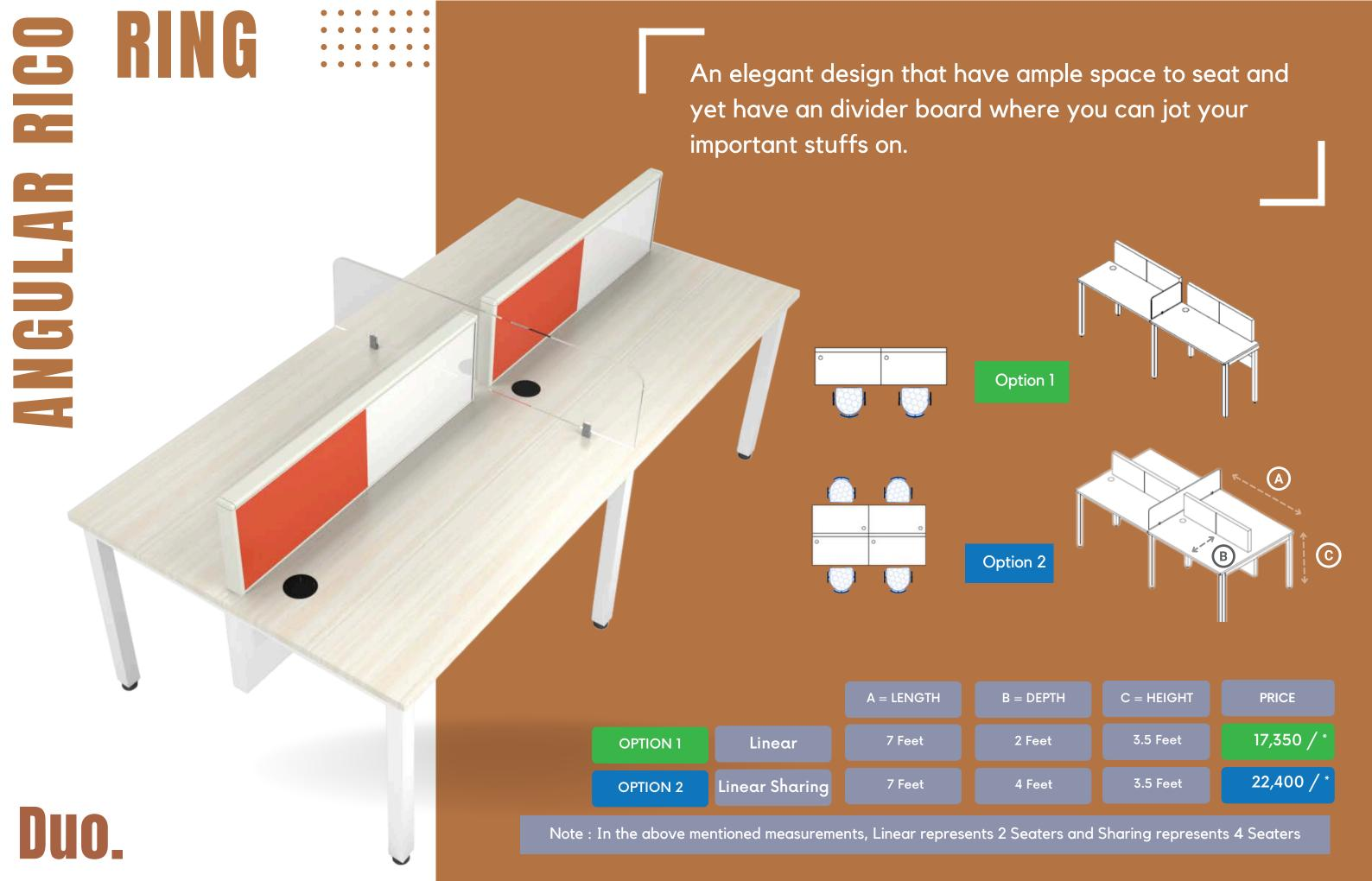
Note: In the above mentioned measurements, Linear represents 2 Seaters and Sharing represents 4 Seaters

Want to have a workspace from which you like to have a view on what your team mates are upto without moving from your desk?, we have it covered through our epic design See-through.











Like to have a workspace where you and your collegue can share, yet have your own individual spaces?, we have it covered through our epic design Blend-in.









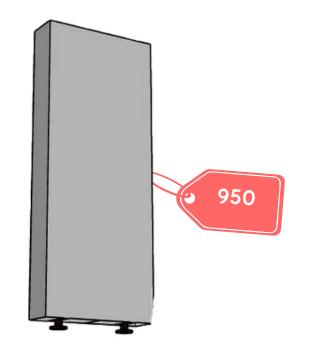
### Workspace Accessories

A.) STATIONARY DRAWER

B.) PAPER DRAWER

























### Workspace Accessories

A.) KEYBOARD TRAY

**B.) CPU TROLLEY** 

C.) DROP BOX

D.) MOBILE PEDESTAL

E.) MOBILE PEDESTAL

F.) MOBILE PEDESTAL

#### **Terms & Conditions**

#### 01 Images

All Images are for reference purposes only, actual product may slightly differ.

#### **02** Measurements

The product dimensions are in millimetres (mm). The conversion value is 1 ft = 300 mm.

#### 03 Taxes

\* Taxes such as GST will be charged additional at 18% for all products.

#### **04** Delivery

Delivery are scheduled within 8 - 10 working days from the date of order.

#### **05** Payments

Customers may make the payments through Cash / Transfers available modes.

#### 06 Warranty

- a.) Customers may claim warranty for any manufacturing defects for **One Year** from the date of purchase.
- b.) Post One year of Manufacturing warranty, customer may claim for Service warranty for another year, where labor would be free of cost, but materials used will be charged extra.
- c.) Warranty will be void for physical damages, regular wear and tear, chrome platings, glass components, fading due to exposures to sunlight, water damages for wood products, exposure to any chemicals or corrosive products.









# 1/1B, 1/1C, Ramaiah complex, 1st floor, Shettihalli road, Mallasandra, T.Dasarahalli P.O, Bangalore - 560057

Tel: 18005728027, 080 - 4163 6860 Email: sales@woodsmensecret.com Web: www.woodsmensecret.com



THERE IN A

